

Certified IT Exam Material Authority



Accurate study guides, High passing rate! We offer free update service for one year! http://www.examunion.com Exam: NSE6_FSW-7.2

Title: Fortinet NSE 6 - FortiSwitch

7.2

Version: DEMO

1.Refer to the diagnostic output:

diagnose switch-controller switch-info mac-table

Vdom: root

S224EPTF19005928 0:

MAC address Interface vlan

04:d5:90:39:73:3d internal 4092

04:d5:90:3e:e2:88 port1 4089

00:50:56:96:e3:fc GVM1V0000141680 4089

04:d5:90:39:73:3d internal 4094

00:50:56:96:e3:fc GVM1V0000141680 4094

Two entries in the exhibit show that the same MAC address has been used in two different VLANs.

Which MAC address is shown in the above output?

A. It is a MAC address of FortiLink interface on FortiGate.

B. It is a MAC address of a switch that accepts multiple VLANs.

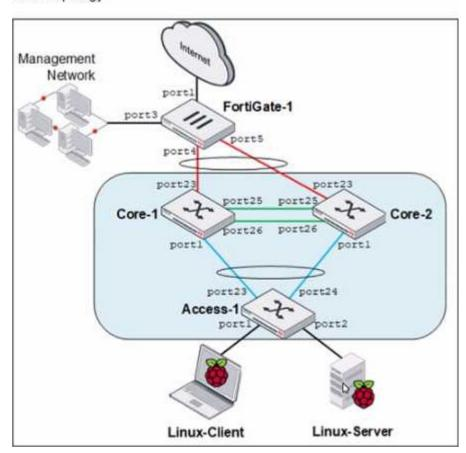
C. It is a MAC address of an upstream FortiSwitch.

D. It is a MAC address of FortiGate in HA configuration.

Answer: B

2.Refer to the exhibit.

MCL-Topology



Core-1 and Access-1 are managed and authorized by FortiGate-1. which uses port4 as the FortiLink interface. After FortiGate authorizes and manages Core-2. Port1 status becomes STP discarding. Why is port1 in the discarding state?

A. port1 on Core-2 is discarding only management traffic.

- B. Core-1 and Core-2 do not have MCLAG configuration.
- C. Access-1 is the root bridge and can only have one root port.
- D. Core-2 has the lowest bridge priority.

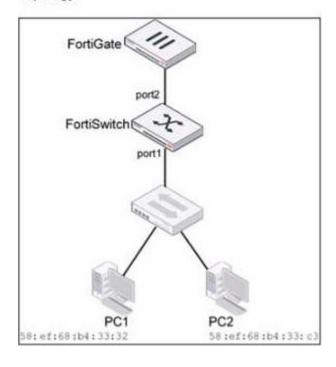
Answer: B

- 3. Which two statements about the FortiLink authorization process are true? (Choose two.)
- A. The administrator must manually pre-authorize FortiGate on FortiSwitch by adding the FortiGate serial number.
- B. FortiSwitch requires a reboot to complete the authorization process.
- C. A FortiLink frame is sent by FortiGate to FortiSwitch to complete the authorization.
- D. FortiLink authorization sets the FortiSwitch management mode to FortiLink.

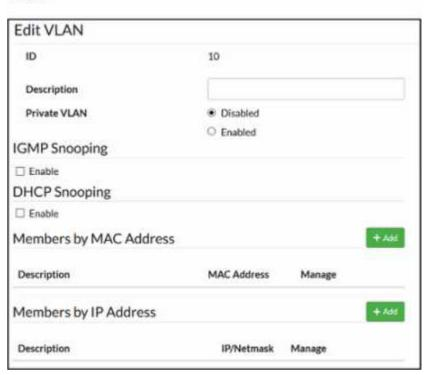
Answer: C, D

4.Refer to the exhibits

Topology



VLAN



Traffic arriving on port2 on FortiSwitch is tagged with VLAN ID 10 and destined for PC1 connected on port1. PC1 expects to receive traffic untagged from port1 on FortiSwitch.

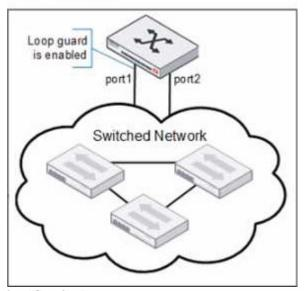
Which two configurations can you perform on FortiSwitch to ensure PC1 receives untagged traffic on port1? (Choose two.)

- A. Add the MAC address of PCI as a member of VLAN 10.
- B. Add VLAN ID 10 as a member of the untagged VLANs on port1.
- C. Remove VLAN 10 from the allowed VLANs and add it to untagged VLANs on port1.
- D. Enable Private VLAN on VLAN 10 and add VLAN 20 as an isolated VLAN.

Answer: A, B

5.Refer to the exhibits.

LoopGuard-setup



LoopGuard-setup

Portname	State	Status	Timeout(m)	MAC-Move	Count	Last-Event
port1	enabled	Triggered	2	0	1	2021-02-19 15:50:35
port2	disabled	-	-	-	-	-
port3	disabled	-	-	-	*	(*)
port4	disabled	5-7	-		-	-
port5	disabled	(8)		155	Æ	<u>:=</u> {
port6	disabled		-	-		-
port9	disabled	-	-	-	-	-
port10	disabled	-	÷.	975	=	.
8EF4N17000030-0	disabled	-	-	-	-	-
_FlinK1_MLAG0_	disabled	-	-	-	_	-

Port1 and port2 are the only ports configured with the same native VLAN 10.

What are two reasons that can trigger port1 to shut down? (Choose two.)

A. port1 was shut down by loop guard protection.

- B. STP triggered a loop and applied loop guard protection on port1.
- C. An endpoint sent a BPDU on port1 that it received from another interface.
- D. Loop guard frame sourced from port 1 was received on port 1.

Answer: B, C